

## The Great East Japan Earthquake - Where we are and where we are going -

**Japan Hospital Association** 

Tsuneo Sakai, MD



## Nature of the Great East Japan Earthquake

- Earthquake
- o Tsunami
- Nuclear accident
- Groundless rumors
- "Beyond expectation"



### Hard to get accurate information

#### - Number of Death from Asahi Shimbun

March 12



March 13



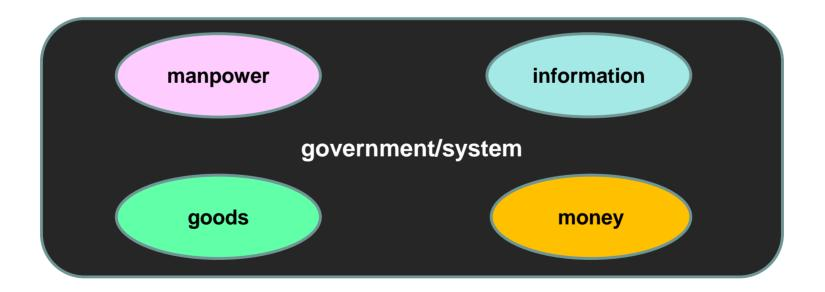
March 14





### **Disaster Support System**

acute-stage mid-term support support support





## **Acute Stage Support**

- System
  - Establishment of special disaster committee in JHA
  - Cooperation with the government
- Manpower, goods, money
  - Disaster Medical Assistance Team (DMAT)
    - A team of doctors, nurses and medical personnel
    - Over 340 teams were deployed
  - Japan Medical Assistance Team (JMAT)
    - Support of evacuation areas
    - Over 700 teams were deployed
  - Acceptance of patients
- Goods: drugs and medical supplies
- Information: use of GIS



## Mid to Long-term Support

- Manpower, goods, money
  - Long-term support of medical staffs
  - Support for mental health care
  - Donation
  - Exemption of membership fees
- Government & system
  - Reestablishment of healthcare delivery system
  - Reestablishment of lifelines, medical supply delivery system
  - Reorganization of disaster medical system
  - Reestablishment of disaster recovery system
  - Reinforcement of prefectural hospital organizations
  - Follow-up survey



# Use of Geographic Information System (GIS)

- Information collection within 2-3 days
- Aero photography data, earthquake scale and tsunami depth data, medical equipment data\*
- Able to add many other information
- Fairly precise estimate of the damage
- Visual understanding of the amount of the damage
- Use for transportation, evacuation plan
- Oversee the damage of wide areas

<sup>\*</sup> Data were cordially provided by the following corporations

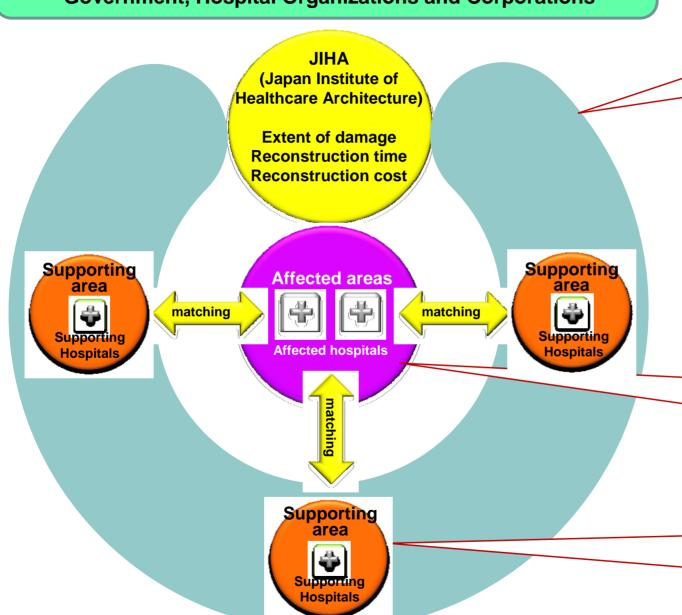
Giken Kagaku International

Kokusai Kogyo

New Medicine

#### **Disaster Recovery System**

Collaboration of Government, Hospital Organizations and Corporations



#### [Support System]

#### **GIS** analysis

- **■** Medical resources
- **■** Damage estimation



#### [JHA]

Disaster-matched GIS

Market analyzer

Hospital database

Medical supply database

Tsunami and
earthquake scale data

#### [Data Collection & Analysis]

#### **Affected hospitals**

- **■** Google Earth on JHA HP
- · Geographical distribution
- · Extent of damage on WEB

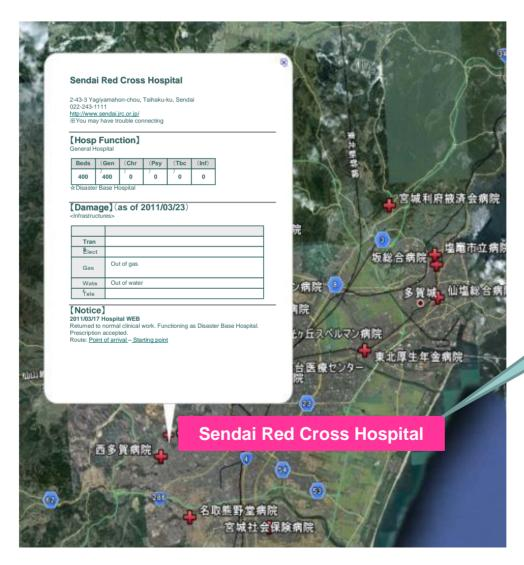
#### [Data Collection & Analysis]

#### **Supporting hospitals**

- Google Earth on JHA HP
- Geographical distribution
- · Extent of support on WEB
- · Regional support data



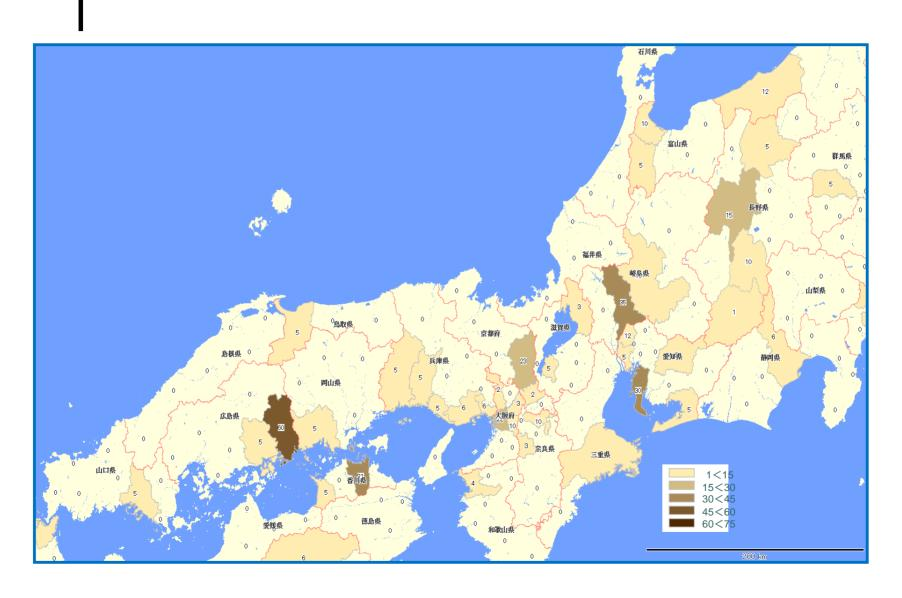
### **Hospital Information on Google Map**



Obtain hospital information by clicking the name



## **Supporting Hospital Information**





## **Estimation of Hospital Damage**- Iwate Prefecture

#### Hospital Location Total beds Earthquake scale Tsunami depth Miyako Daiichi **Miyako City** $0 \mathrm{m} \sim 1 \mathrm{m}$ 148 5 weak Takada **Rikuzen Takada City** $11m \sim 12m$ 136 6 weak Nozomi **Kamaishi City** 250 $1 \mathrm{m} \sim 2 \mathrm{m}$ 6 strong 5weak Kuji **Kuji City** 81 $1 \mathrm{m} \sim 2 \mathrm{m}$ Yamada **Yamada City** 60 5 weak $4m\sim 5m$ **Otsuchi Town** Otsuchi 121 5 strong $9m\sim 10m$



#### **l**wate

### - Iwate Prefectural Takada Hospital











## Miyagi

### - Location Made a Big Difference

Before tsunami

● 有意表十字無陰 「分

Ishinomaki City Hospital

Ishinomaki Red Cross Hospital



After tsunami



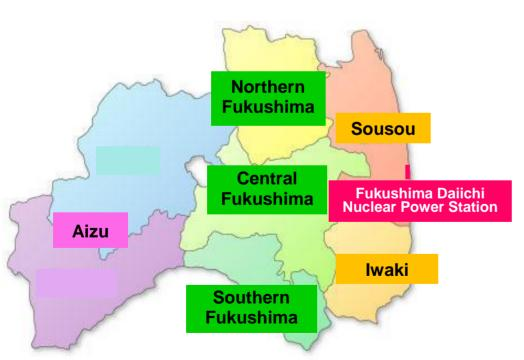


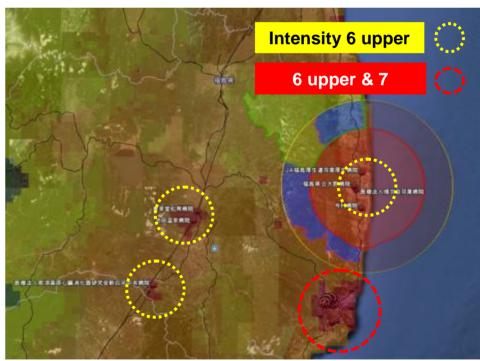


## Hospital Damage in Fukushima

#### - Fukushima Hospital Association

- Questionnaire survey: 81 hospitals April 18 29, 2011
- o Evacuation of inpatients: Earthquake & tsunami:12 Nuclear damage:16







### **Fukushima**

#### - National Hospital Organization Iwaki Hospital





# Hospital Activities in Fukushima

| Activity           | Aizu  | Northern<br>Fukushima | Central<br>Fukushima | Southern<br>Fukushima | Sousou | lwaki | Total |
|--------------------|-------|-----------------------|----------------------|-----------------------|--------|-------|-------|
| Regular            | 10/12 | 6/14                  | 6/14                 | 3/6                   | 2/2    | 3/9   | 30/57 |
| Limited dam.       | 1/1   | 1/1                   | 5/2                  | 0/0                   | 2/3    | 3/2   | 12/9  |
| Outpatient only    | 0/0   | 1/0                   | 4/1                  | 0/0                   | 0/1    | 0/1   | 5/3   |
| Limited Outpatient | 1/0   | 3/0                   | 5/3                  | 1/0                   | 0/0    | 1/0   | 11/3  |
| ER only            | 0/0   | 3/0                   | 0/0                  | 1/0                   | 3/0    | 2/0   | 9/0   |
| Closed             | 0/0   | 0/0                   | 0/1                  | 0/0                   | 0/8    | 2/0   | 2/9   |

<sup>\*</sup> Number of hospitals: Immediately after / 8 weeks after



## Lifeline Damage in Fukushima - Days needed for restoration

|                | Aizu | Northern<br>Fukushima | Central<br>Fukushima | Southern<br>Fukushima | Sousou | lwaki |
|----------------|------|-----------------------|----------------------|-----------------------|--------|-------|
| Water          | 1    | 5                     | 5                    | 4                     | 7      | 13    |
| Electricity    | 0    | 1                     | 0                    | 0                     | 1      | 0     |
| Gas            | 0    | 1                     | 3                    | 2                     | 0      | 1     |
| Liquid O2      | 0    | 0                     | 0                    | 2                     | 2      | 0     |
| Fuel Oil       | 7    | 7                     | 4                    | 8                     | 9      | 10    |
| Drugs          | 8    | 6                     | 7                    | 8                     | 9      | 13    |
| Med Supplies   | 8    | 7                     | 4                    | 10                    | 9      | 13    |
| Foods          | 13   | 10                    | 4                    | 11                    | 13     | 15    |
| Staff Gasoline | 17   | 17                    | 15                   | 18                    | 17     | 21    |



# Fukushima I Nuclear Accidents - Damage due to the accidents

|                     | Aizu | Northern<br>Fukushima | Central<br>Fukushima | Southern<br>Fukushima | Sousou | lwaki | Total |
|---------------------|------|-----------------------|----------------------|-----------------------|--------|-------|-------|
| Evacuation          | 0    | 0                     | 0                    | 0                     | 7      | 0     | 7     |
| Self-<br>evacuation | 0    | 0                     | 0                    | 0                     | 8      | 1     | 9     |
| Reduced practice    | 0    | 0                     | 0                    | 0                     | 3      | 6     | 9     |
| No change           | 14   | 15                    | 20                   | 6                     | 1      | 3     | 59    |

<sup>\*</sup> Total number of evacuated patients: 1,333



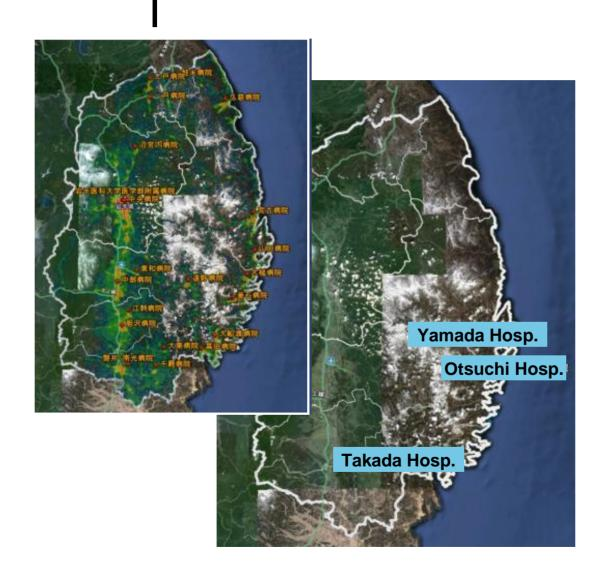
# Fukushima I Nuclear Accidents - Healthcare Worker's Response

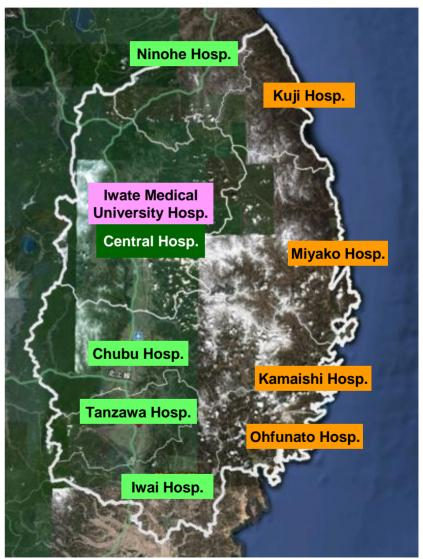
|                     | Aizu | Northern<br>Fukushima | Central<br>Fukushima | Southern<br>Fukushima | Sousou    | lwaki    | Total   |
|---------------------|------|-----------------------|----------------------|-----------------------|-----------|----------|---------|
| Total<br>Employee   | 744  | 4068                  | 4695                 | 1639                  | 1016      | 2940     | 15102   |
| Withdrawal /retiree | 0/0  | 21/10                 | 119/45               | 5/1                   | 273/107   | 370/62   | 788/225 |
| %                   | 0/0  | 0.5/0.2               | 2.5/1.0              | 0.3/0.1               | 26.9/10.5 | 12.6/2.1 | 5.2/1.5 |
| Physicians          | 0/0  | 3/1                   | 8/6                  | 2/1                   | 6/6       | 9/5      | 28/19   |
| Nurses              | 0/0  | 8/3                   | 80/28                | 3/1                   | 55/51     | 290/30   | 538/113 |

<sup>\*</sup> Immediately after / 8 weeks after



## Reconstruction of Healthcare Delivery System in Iwate







## Well preparedness - Ishinomaki Red Cross Hospital

- Ishinomaki City: population of 160,000
- Half of 60,000 hoses were destroyed by tsunami
- Two core hospitals
  - Ishinomaki Red Cross Hospital: 402 beds, inland, hill side
  - Ishinomaki City Hospital: 206 beds, costal area
    - → completely destroyed by tsunami, total function loss
- Ishinomaki Red Cross Hospital
  - New hospital: May 2006
  - Joint committee for disaster medicine: January 2010 members from local government, core hospitals, medical associations, self-defense forces, police department
  - Disaster medicine coordinator: February 2011
  - After March 11



## In Conclusion

No such word as "beyond expectations."
We have a Japanese saying "well prepared means no worries."